ENGINEERING TOMORROW

Danfoss

## **Data Sheet**

# Pressure transmitter Type **MBS 3300** and **MBS 3350**

For high temperature marine applications





The compact high temperature pressure transmitter is designed for use in almost all marine applications, and offers a reliable pressure measurement, even under harsh environmental conditions.

The flexible pressure transmitter programme covers different output signals, absolute or gauge (relative) versions, measuring ranges from 0 - 1 to 0 - 600 bar and a wide range of pressure and electrical connections.

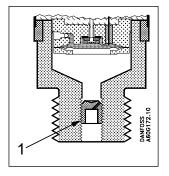
A robust design, an exellent vibration stability, and a high degree of EMC / EMI protection equip the pressure transmitter to meet the most stringent marine requirements.

#### Features

- Designed for use in severe maritime environments
- For medium and ambient temperatures up to 125  $^\circ \! C$
- All standard output signals:
  - $\circ~$  Ratiometric 10 90% of supply
  - 4 20 mA
  - $^{\circ}~0-5$  V, 1-5 V, 1-6 V, 0-10 V
- Enclosure and wetted parts of AISI 316L
- A wide range of pressure and electrical connections
- Fully digitally compensated
- For use in ATEX Zone 2 explosive atmospheres
- UL approved

## **Applications**

# Application and media conditions (MBS 3350)



## 1 Pulse-snubber

## Application

Cavitation, liquid hammer and pressure peaks may occur in liquid filled hydraulic systems with changes in flow velocity, e.g. fast closing of a valve or pump starts and stops.

The problem may occur on the inlet and outlet side, even at rather low operating pressures.

## **Media condition**

Clogging of the nozzle may occur in liquids containing particles. Mounting the transmitter in an upright position minimizes the risk of clogging, because the flow in the nozzle is limited to the startup period until the dead volume behind the nozzle orifice is filled.

The media viscosity has only little effect on the response time. Even at a viscosities up to 100 cSt, the response time will not exceed 4 ms.



# **Product specification**

# **Technical data**

#### Table 1: Performance (EN 60770)

Accuracy (incl. non-linearity, hysteresis and repeatability)		$\leq \pm 0.5\%$ FS (typ.)	
		$\leq$ ± 1.0% FS (max.)	
Non-linearity BFSL (conformity)		$\leq \pm 0.2\%$ FS	
Hysteresis and repeatability		$\leq \pm 0.1\%$ FS	
Thermal error band (compensated temperature range)		$\leq \pm 1.0\%$ FS	
Response time	Liquids with viscosity < 100 cSt	< 4 ms	
	Air and gases (MBS 3350)	< 35 ms	
Overload pressure (static)		6 × FS (max. 1500 bar)	
Burst pressure		6 × FS (max. 2000 bar)	
Power-up time		< 50 ms	
Durability, P: 10 – 90% FS		$> 10 \times 10^6$ cycles	

## Table 2: Electrical specifications

Nom. output signal (short-circuit protected)	4 – 20 mA	0 – 5 V, 1 – 5 V, 1– 6 V	0 – 10 V	10 – 90% of supply voltage
Supply voltage $[U_g]$ , polarity protected	9 – 32 V DC (12 / 24 V DC nom.)	9 – 32 V DC (12 / 24 V DC nom.)	15 – 32 V DC (12 / 24 V DC nom.)	4.5 – 5.5 V DC (5 V DC nom.)
Supply – current consumption	-	≤ 5 mA	≤ 8 mA	≤ 5 mA - 5 V
Supply voltage dependency	< 0.1% FS / 10 V	< 0.05% FS / 10 V		-
Ratiometricity	-	-		< 0.05% FS / 4.5 - 5.5 V
Output limitation	22.4 mA	0-5 V: 5.75 V 1-5 V: 5.6 V 1-6 V: 6.75 V	0-10 V: 11.5 V	$\approx$ supply voltage
Sink / Source	-		< 1 mA	
Load $[R_L]$ (load connected to 0 V)	$R_{L} \ge (U_{B} - 9 V) / 0.02 A$	$R_L \ge 10 \ k\Omega$	$R_L \ge 15 \ k\Omega$	$R_L \ge 10 \text{ k}\Omega \text{ at } 5 \text{ V DC}$

#### **Table 3: Environmental conditions**

Sensor operating temperature (depending on gasket	4 – 20 mA		-40 – 100 °C	
material)	10 – 90% of supply voltage 0 – 5 V, 1 – 5 V, 1 – 6 V, 0 – 10 V	-40 – 125 °C		
Media temperature range		-40 – 125 °C		
Ambient temperature range (depending on electrical		See Electrical connections		
Compensated temperature range		0 – 100 °C		
Transport/storage temperature range			-50 – 125 °C	
EMC – Emission			EN 61000-6-3	
EMC – Immunity			EN 61000-6-2	
Insulation resistance			$>100~M\Omega$ at 500 V DC	
Mains frequency test		Based on SEN 361503		
	Sinusoidal	15.9 mm-pp, 5 Hz – 25 Hz	IEC 60068-2-6	
Vibration stability		20 g, 25 Hz – 2 kHz		
	Random	7.5 g <sub>rms</sub> , 5 Hz – 1 kHz	IEC 60068-2-64	
Shock resistance	Shock	500 g / 1 ms	IEC 60068-2-27	
	Free fall	1 m	IEC 60068-2-32	
Enclosure (depending on electrical connection)			See Electrical connections	

#### Table 4: Explosive atmospheres

Zone 2 applications<sup>(1)</sup>



EN60079-0; EN60079-7

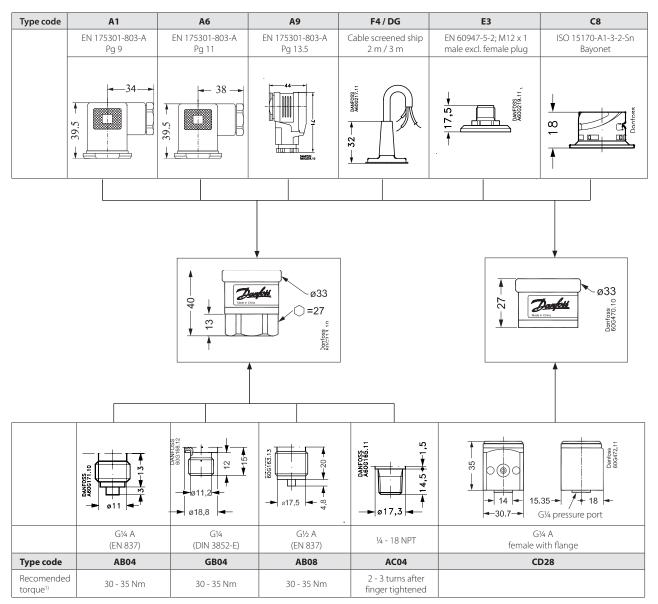
<sup>(1)</sup> When used in ATEX Zone 2 areas at low temperatures the cable and plug must be protected against impact.



#### Table 5: Mechanical characteristics

Materials	Wetted parts	EN 10088-1; 1.4404 (AISI 316 L)
	Enclosure	EN 10088-1; 1.4404 (AISI 316 L)
	Electrical connections	See Electrical connections
	Pressure connections	See Electrical connections
Net weight (depending on pressure connection and electrical connection)		0.2 – 0.3 kg

## **Dimensions/Combinations**



<sup>(1)</sup>Depends on various parameters such as seal material, coupling material, thread lubrication and pressure level



# **Electrical connections**

## Table 6: Electrical connections

Type code See Dimensions/Combi- nations	A1 / A6 / A9	DG	F4	E3	C8
		Pankas	Pointer Bonder		2 4 4 4 4 4 4 4 4 4 4 4 4 4
	EN 175301-803-A, Pg 9/11/13.5	Cable screened ship, 3 m	Cable screened ship 2m	EN 60947-5-2 M12 × 1; 4-pin	ISO 15170-A1-3.2-Sn Bayonet
Ambient temperature 4 - 20 mA output	-40 – 100 °C	-30 – 100 °C	-30 – 100 °C	-25 – 90 °C	-40 – 100 °C
Ambient temperature 0 - 5 V, 1 - 5 V, 1 - 6 V, 0 - 10 V and ratiometric output	-40 – 125°C	-30 – 125 °C	-30 – 125 °C	-25 – 90 °C	-40 – 125 °C
Enclosure (IP protection fulfilled together with mating connector)	IP65	IP67	IP67	IP67	IP67
Material	Glass filled polyamid, PA 6.6	RTFRO with PE shrinkage tubing	Polylefin cable with PE Shrinkage tubing	Nickel plated brass, CuZn/Ni	Glass filled polyester PBT
Electrical connection, 4 – 20 mA output (2 wire)	Pin1: + supply Pin 2: ÷ supply Pin 3: not used Earth: Connected to MBS enclosure	Black wire:: + supply Blue wire: + supply Brown wire: not used Screen: Connected to MBS enclosure	Brown wire: + supply Black wire: + supply Red wire: not used Orange: not used Screen: not connected to MBS enclosure	Pin1: + supply Pin 2: not used Pin 3: not used Pin 4: - supply	Pin1: + supply Pin 2: ÷ supply Pin 3: not used Pin 4: not used
Electrical connection, 0 – 5 V, 1 – 5 V, 1 – 6 V, 0 – 10 V and ratiometric out- put	Pin1: + supply Pin 2: $\div$ supply <sup>(1)</sup> Pin 3: + output $\overbrace{=}^{+}$ Earth: Connected to MBS enclosure	Black wire:: + supply Blue wire: ÷ supply <sup>(1)</sup> Brown wire: + output Screen: Connected to MBS enclosure	Red wire: + Supply Black wire: - supply <sup>(1)</sup> Brown wire: Output Orange: not used Screen: not connected to MBS enclosure	Pin1: + supply Pin 2: not used Pin 3: + output Pin 4: - supply <sup>(1)</sup>	Pin1: + supply Pin 2: output Pin 3: Ventilation Pin 4: ÷supply <sup>(1)</sup>


(1) Common



## Ordering

## **Ordering standard**

## Figure 1: MBS ordering standard



#### • NOTE:

Non-standard build-up combinations may be selected. However, minimum order quantities may apply. Please contact your local Danfoss office for further information or request on other versions.



## Certificates, declarations and approvals

The list contains all certificates, declarations, and approvals for this product type. Individual code number may have some or all of these approvals, and certain local approvals may not appear on the list.

Some approvals may change over time. You can check the most current status at danfoss.com or contact your local Danfoss representative if you have any questions.

# Valid certificates and declarations

## **Table 7: Certificates and declarations**

File name	Document type	Document topic	Approval authority
18-LD1740756-1-PDA	Safety certificate	Marine approval	ABS
08472-E0 BV	Safety certificate	Marine approval	BV
TJ20PTB00030	Safety certificate	Marine approval	CCS
1786330	Explosive - Safety Certificate	Explosive	CSA
064R9402.00	Manufacturers Declaration	PED	Danfoss
064G9615.06	EU Declaration	ATEX/EMCD/RoHS	Danfoss
060R3160.00	Manufacturers Declaration	China RoHS	Danfoss
TAA000025S rev. 1	Safety certificate	Marine approval	DNV GL
Д-DК.БЛ08.В.00302_18	-	EAC Declaration	EAC RU
OC.C.30.004.A 53828-1	Measuring - Performance certificate	-	GOST
CPH 04967-AE006	Safety certificate	Marine approval	KR
2008558TA	Safety certificate	Marine approval	LR
TA20389M	Safety certificate	Marine approval	NKK
ELE098420XG	-	-	RINA
CRN.0F18477.5123467890YTN	Pressure - Safety certificate	CRN	TSSA
E311982	Electrical - Safety Certificate	-	UL
E494625	Electrical - Safety Certificate	-	UL
E227388	Electrical - Safety Certificate	Hazardous Locations	UL

# **Online support**

Danfoss offers a wide range of support along with our products, including digital product information, software, mobile apps, and expert guidance. See the possibilities below.

## **The Danfoss Product Store**



The Danfoss Product Store is your one-stop shop for everything product related—no matter where you are in the world or what area of the cooling industry you work in. Get quick access to essential information like product specs, code numbers, technical documentation, certifications, accessories, and more.

Start browsing at store.danfoss.com.

## Find technical documentation



Find the technical documentation you need to get your project up and running. Get direct access to our official collection of data sheets, certificates and declarations, manuals and guides, 3D models and drawings, case stories, brochures, and much more.

Start searching now at www.danfoss.com/en/service-and-support/documentation.

## **Danfoss Learning**



Danfoss Learning is a free online learning platform. It features courses and materials specifically designed to help engineers, installers, service technicians, and wholesalers better understand the products, applications, industry topics, and trends that will help you do your job better.

Create your Danfoss Learning account for free at www.danfoss.com/en/service-and-support/learning.

## Get local information and support



Local Danfoss websites are the main sources for help and information about our company and products. Find product availability, get the latest regional news, or connect with a nearby expert—all in your own language.

Find your local Danfoss website here: www.danfoss.com/en/choose-region.

#### **Spare Parts**



Get access to the Danfoss spare parts and service kit catalog right from your smartphone. The app contains a wide range of components for air conditioning and refrigeration applications, such as valves, strainers, pressure switches, and sensors.

Download the Spare Parts app for free at www.danfoss.com/en/service-and-support/downloads.

Any information, including, but not limited to information on selection of product, its application or use, product design, weight, dimensions, capacity or any other technical data in product manuals, catalogues descriptions, advertisements, etc. and whether made available in writing, orally, electronically, online or via download, shall be considered informative, and is only binding if and to the extent, explicit reference is made in a quotation or order confirmation. Danfoss cannot accept any responsibility for possible errors in catalogues, brochures, videos and other material. Danfoss reserves the right to alter its products without notice. This also applies to products ordered but not delivered provided that such alterations can be made without changes to form, fit or function of the product. All trademarks in this material are property of Danfoss A/S or Danfoss group companies. Danfoss and the Danfoss logo are trademarks of Danfoss A/S. All rights reserved.

Danfoss

ENGINEERING TOMORROW